## Understanding the Health Care Provisions in the Inflation Reduction Act

Thursday, August 11, 2022



Filling the need for trusted information on national health issues.

#### Moderator & Presenters



Larry Levitt Executive Vice President for Health Policy



Tricia Newman Senior Vice President & Executive Director of the Program on Medicare Policy



**Cynthia Cox** Vice President & Director for the Program on the ACA



Juliette Cubanski Deputy Director of the Program on Medicare Policy



Krutika Amin Associate Director for the Program on the ACA



Mollyann Brodie Executive Vice President & Executive Director of Public Opinion and Survey Research Program



## Submit Questions for Q&A

Attendee audio and video is turned off, so if you would like to submit a question for the panelists, please click on the Q&A button at the bottom of your screen:



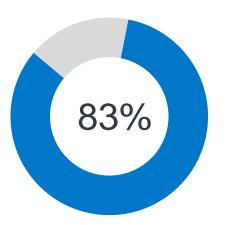
You can submit questions for the Q&A session at any time during the web briefing; we will answer as many as we can after the presentation.

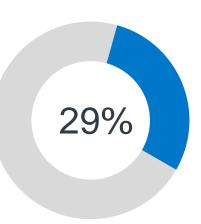


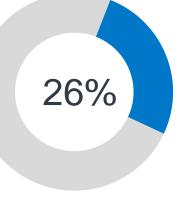
## Americans Are Concerned About the Cost of Prescription Drugs

83% of adults think the cost of prescription drugs is unreasonable

29% say in the last year, they have not taken prescription medicines as directed because of costs 26% of adults say it is very difficult for them
to afford to pay for their prescription drugs









#### Prescription Drug Provisions in the Inflation Reduction Act\*

- ➔ For the first time, requires the federal government to negotiate prices for some of the highest-spending drugs covered under Medicare
- Requires drug companies to pay rebates if prices rise faster than inflation for drugs used by Medicare beneficiaries
- → Eliminates 5% coinsurance for catastrophic coverage in Medicare Part D in 2024, adds a \$2,000 cap on Part D out-of-pocket spending in 2025, and limits annual increases in Part D premiums for 2024-2030
- → Limits monthly cost sharing for insulin products to \$35 for people with Medicare
- → Expands eligibility for Medicare Part D Low-Income Subsidy full benefits
- Eliminates cost sharing for adult vaccines covered under Medicare Part D and improves access to adult vaccines under Medicaid and CHIP
- → Further delays implementation of the Trump Administration's drug rebate rule



## Implementation Timeline of the Prescription Drug Provisions in the Inflation Reduction Act

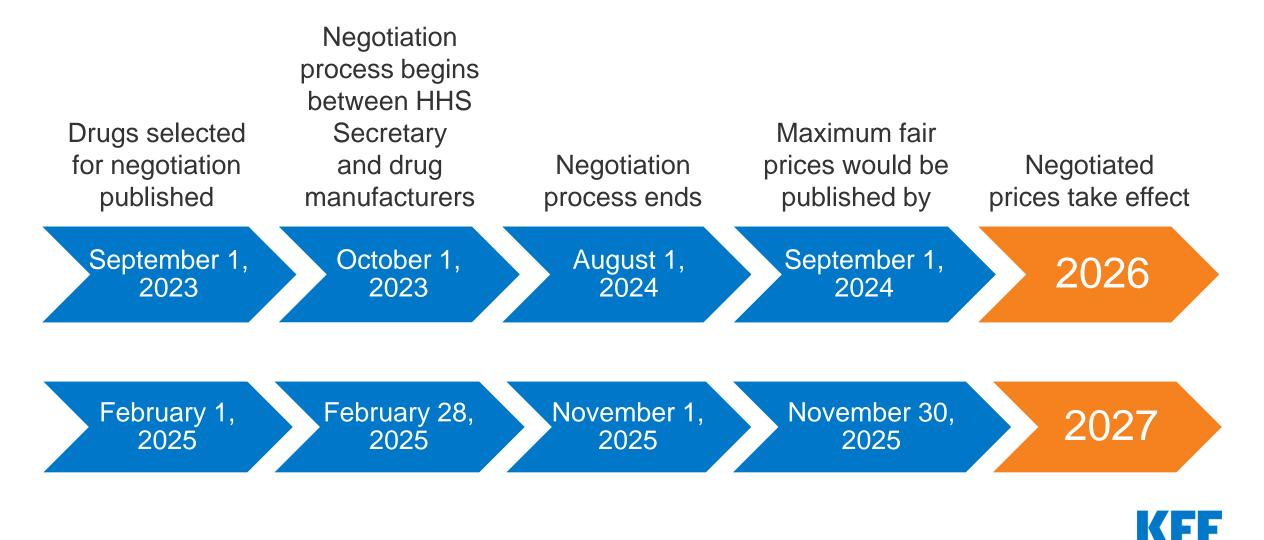
2023	2024	2025	2026	2027	2028	2029		
Requires drug companies to	Eliminates 5% coinsurance	Adds \$2,000 out-of-pocket	Implements negotiated prices for certain high-cost drugs:					
pay rebates if drug prices rise faster than inflation	for Part D catastrophic coverage	cap in Part D and other drug benefit changes	•10 Medicare Part D drugs	•15 Medicare Part D drugs	•15 Medicare Part B and Part D drugs	<ul> <li>20 Medicare</li> <li>Part B and</li> <li>Part D drugs</li> </ul>		
IIIIIauon								
Limits insulin	Expands			Further delays				
copays to	income eligibility	/		implementation				
\$35/month in	for full benefits			of the Trump				
Part D	for Part D			Administration's				
Reduces costs	Low-Income			drug rebate rule				
and improves coverage for	Subsidies up to 150% FPL			to 2032				
adult vaccines in	2024-20	030: Limits Medic	are Part D pren	nium growth to no	more than 6%	per year ······		
Medicare Part D,								
Medicaid & CHIP								

#### Requiring the Federal Government to Negotiate Prices for Some High-Cost Drugs Covered by Medicare

Which drugs qualify?	High-spending <b>brands and biologics</b> without generic or biosimilar equivalents and <b>9+ years</b> (small-molecule drugs) or <b>13+ years</b> (biologicals) from FDA approval <i>(with some exceptions)</i>		
How many drugs qualify?	- 10 Part D drugs in 2026; 15 Part D drugs in 2027; 15 Part D and Part B drugs in 2028; 20 Part D and Part B drugs in 2029 & later years		
What is the "maximum fair price"?	<ul> <li>The lowest of the Part D enrollment-weighted negotiated price, the Part B average sales price, or a % of the drug's non-federal average manufacturer price:</li> <li>75%: 9 years but &lt;12 years beyond approval</li> <li>65%: 12 years but &lt;16 years beyond approval</li> <li>40%: 16+ years beyond approval</li> </ul>		
What are the penalties for non-compliance?	<ul> <li>Excise tax for not negotiating, starting at 65% of a drug's prior year sales, increasing by 10% every quarter up to 95%; tax suspended if manufacturers choose to have their drugs no longer covered by Medicare or Medicaid</li> <li>Civil monetary penalty for not offering negotiated price of up to 10x difference between price charged and negotiated price</li> </ul>		



#### Medicare Drug Price Negotiation Timeline for 2026 & 2027



Requires Drug Manufacturers to Pay Rebates For Drug Price Increases Above Inflation

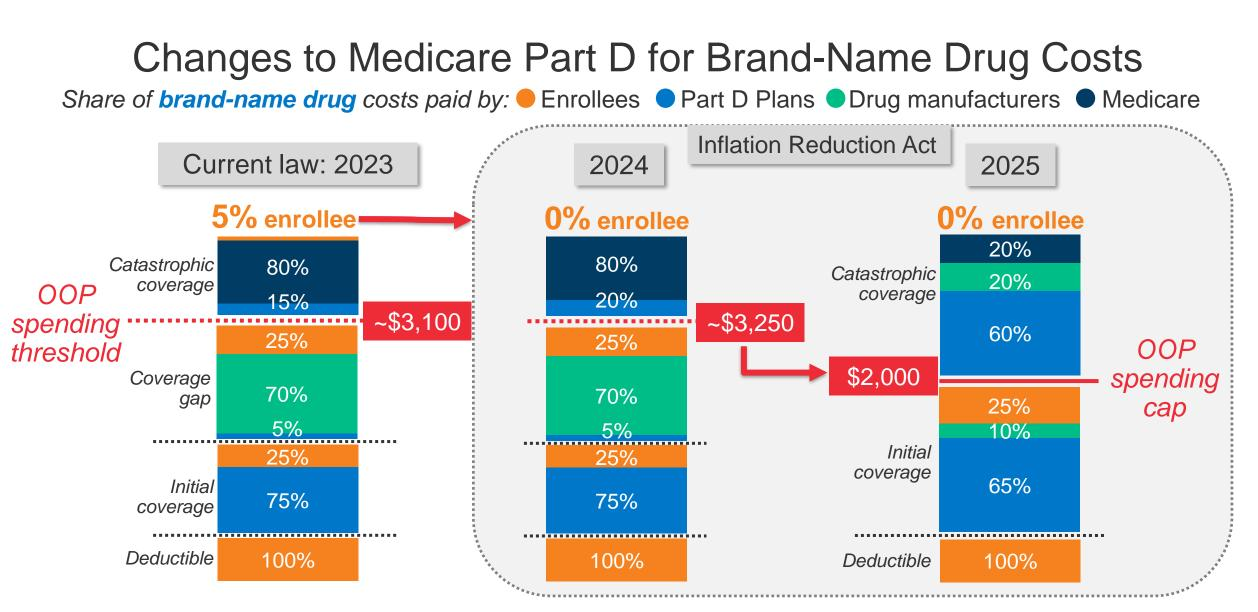
- Requires drug manufacturers to pay a rebate if drug prices increase faster than the rate of inflation (CPI-U) for:
  - Single-source drugs and biologicals covered under Medicare Part B
  - All covered drugs under Medicare Part D except those where average annual cost is <\$100</p>
- 2021 is the base year for measuring cumulative price changes relative to inflation
- The rebate amount is based on units sold in Medicare multiplied by the amount that a drug's price in a given year exceeds the inflation-adjusted price
- Price changes are measured based on the average sales price (for Part B drugs) or the average manufacturer price (for Part D); these measures include prices charged in the commercial market
- Rebates paid by manufacturers would be deposited in the Medicare Supplementary Medical Insurance (SMI) trust fund
- Manufacturers that do not pay the required rebate would face a penalty of at least 125% of the original rebate amount



#### Capping Medicare Part D Out-of-Pocket Spending and Other Part D Benefit Changes

Changes would lower beneficiary spending, reduce Medicare's liability for high drug costs, and increase Part D plan and manufacturer liability for high drug costs

Beneficiaries	Medicare	Part D Plans	Drug Companies
<ul> <li>Eliminates 5% coinsurance for catastrophic coverage in 2024</li> <li>Caps out-of-pocket drug spending at \$2,000 beginning in 2025</li> <li>Allows spreading out of out-of-pocket costs over the year</li> <li>Limits premium growth to no more than 6% per year for 2024-2030</li> </ul>	<ul> <li>Lowers share of costs above the out-of- pocket spending cap ("reinsurance")</li> </ul>	<ul> <li>Increases share of costs above the out-of-pocket spending cap</li> <li>Modifies share of costs below the out-of-pocket spending cap</li> </ul>	<ul> <li>Requires a price discount on brand-name drugs above the out-of-pocket spending cap</li> <li>Modifies the price discount on brands below the out-of-pocket spending cap</li> </ul>



NOTE: OOP is out-of-pocket. The out-of-pocket spending threshold will be \$7,400 in 2023 and is projected to be \$7,750 in 2024 and \$8,100 in 2025, including what beneficiaries pay directly out of pocket and the value of the manufacturer discount on brand-name drugs in the coverage gap phase. These amounts translate to out-of-pocket spending of approximately \$3,100, \$3,250, and \$3,400 (based on brand-name drug use only).



## Limits Monthly Copayments for Insulin in Medicare

- Beginning in 2023, limits copayments to \$35 per month per prescription for covered insulin products in Medicare Part D plans and for insulin furnished through durable medical equipment under Medicare Part B, with no deductible
- For 2026 and beyond, limits monthly Part D copayments for insulin to the lesser of:
  - \$35
  - 25% of the maximum fair price (in cases where the insulin product has been selected for negotiation)
  - 25% of the negotiated price in Part D plans



#### Expands Eligibility for Part D Full Low-Income Subsidy Benefits and Improves Coverage of Adult Vaccines

#### Expands Eligibility for Full Benefits under the Part D Low-Income Subsidy (LIS) Program

- The LIS program helps Medicare beneficiaries with their Part D premiums, deductibles, and cost sharing. Beneficiaries qualify for full or partial benefits depending on their income and resources:
  - Full benefits: income up to 135% FPL & resources up to \$9,900 individual, \$15,600 couple in 2022\*
  - Partial benefits: income between 135-150% FPL & resources up to \$15,510 individual, \$30,950 couple in 2022\*
- The Inflation Reduction Act expands eligibility for full LIS benefits to individuals with incomes between 135-150% of FPL and resources at or below the limits for partial LIS benefits

#### **Improves Coverage of Adult Vaccines**

- Eliminates cost sharing for adult vaccines covered under Medicare Part D that are recommended by the Advisory Committee on Immunization Practices (ACIP), such as for shingles
- Requires state Medicaid programs to cover all approved adult vaccines recommended by ACIP and vaccine administration, without cost sharing

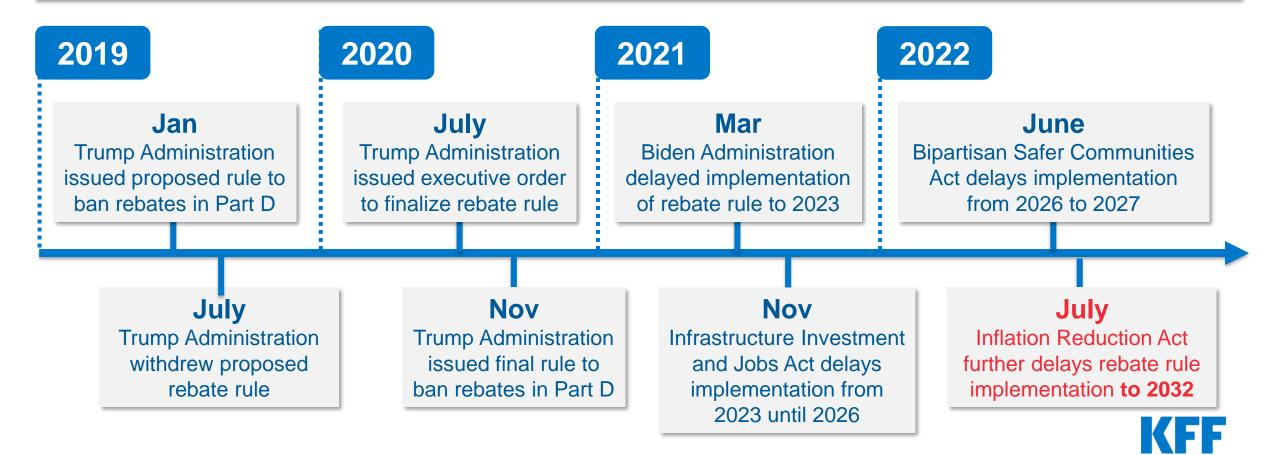


NOTE: \*Includes a \$1,500 per person allowance for funeral/burial expenses.

#### Delays Implementation of the Trump Administration's Rebate Rule

#### What is the Rebate Rule?

It would eliminate rebates negotiated between drug manufacturers and pharmacy benefit managers (PBMs) or health plan sponsors in Medicare Part D by removing the safe harbor protection currently extended to these rebate arrangements under the federal anti-kickback statute. The rule was estimated to result in higher Medicare spending and higher Part D premiums.



#### Number of Medicare Beneficiaries Potentially Affected by Selected Provisions in the Inflation Reduction Act

Eliminating the 5% coinsurance requirement for Medicare Part D catastrophic coverage	Capping out-of-pocket drug costs in Medicare Part D at \$2,000	Eliminating cost sharing for adult vaccines covered under Medicare Part D	Expanding eligibility for full benefits for Medicare Part D Low-Income Subsidies up to 150% FPL
1.3 million	1.4 million	4.1 million	0.4 million
Medicare Part D enrollees without low- income subsidies had spending above the catastrophic coverage threshold in 2020	Medicare Part D enrollees without low- income subsidies had annual out-of-pocket drug spending of \$2,000 or more in 2020	Medicare Part D enrollees received a vaccine covered under Part D in 2020	Medicare Part D enrollees received partial benefits under the Low-Income Subsidy program in 2020

NOTE: Estimates of beneficiaries potentially affected by these provisions are likely to be conservative because they are based on 2020 data and do not reflect increases in drug spending from 2020 to the year of implementation, growth in the population, or any increase in drug use and spending attributable to reduced financial barriers.



SOURCE: KFF, "How Would the Prescription Drug Provisions in the Senate Reconciliation Proposal Affect Medicare Beneficiaries?" July 2022.

## A Tale in Three Acts

#### The Affordable Care Act (ACA), 2010:

- Created health insurance Marketplaces where people can get subsidies
- Subsidies originally only available to people with incomes between 1 and 4 times the poverty level (roughly \$50k for an individual or \$100k for a family of four)
- Many people making over 4 times poverty were priced out and subject to steep premium increases

#### The American Rescue Plan Act (ARPA), 2021:

- Removed the upper income limit on subsidies
- Increased the amount of financial assistance for people who were already eligible
- A record 14.5 million people signed up for coverage, including 13 million with subsidies

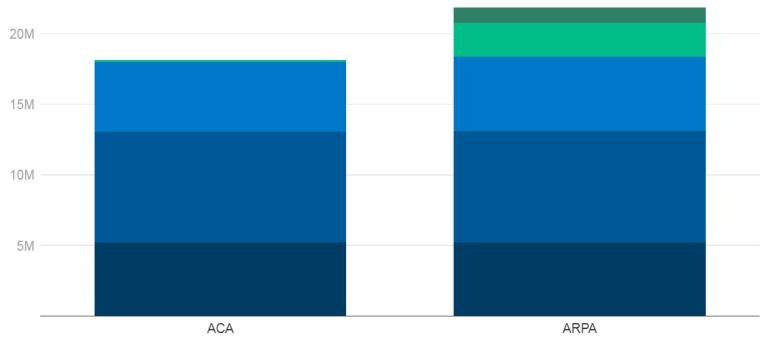
#### The Inflation Reduction Act (IRA), 2022:

- If passed, will continue the subsidies in the American Rescue Plan Act without interruption for additional 3 years (through 2025)
- KFF
- Prevents hikes in premium payments millions of enrollees would have faced if ARPA expired

# The Inflation Reduction Act would continue eligibility for premium assistance for middle-income enrollees

Number of People Eligible for Marketplace Subsidies Before and After American Rescue Plan Act

Below 150% FPL 150%-250% 250%-400% 400%-600% More Than 600%



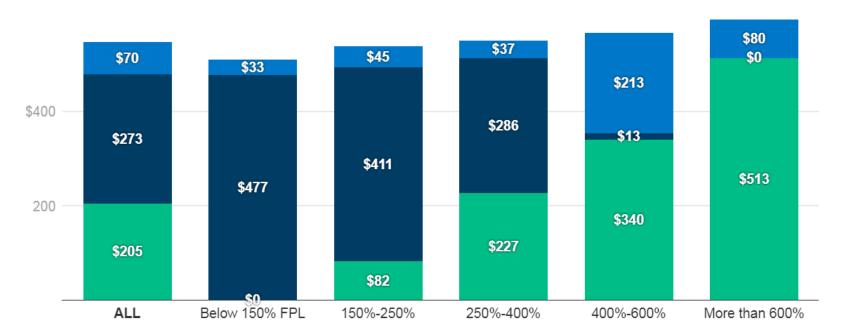
NOTE: Prior to the ARPA, California was the only state to offer financial assistance to people making over 400% of poverty. SOURCE: KFF analysis of 2019 American Community Survey. • PNG





## The Inflation Reduction Act would continue to lower Marketplace premium payments across the board

Average Premium Cost and Subsidy Among Current Individual Market Enrollees Under American Rescue Plan Act



NOTE: Premiums shown reflect the second-lowest cost silver plan. Average premiums in the chart rise with income because higher income enrollees tend to be older and thus have higher premiums on average. Prior to the ARPA, California was the only state to offer premium subsidies to people making over 400% of poverty.





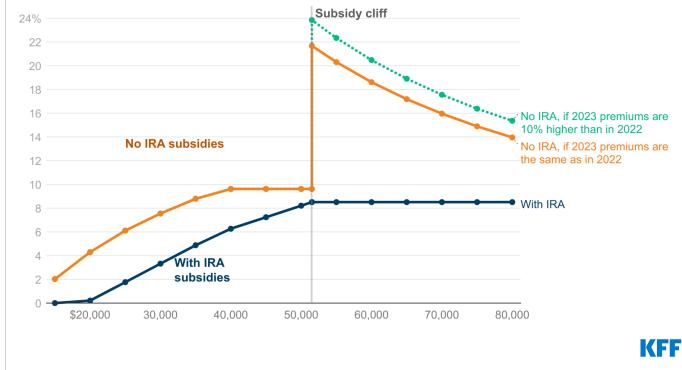
SOURCE: KFF analysis of 2019 American Community Survey. • Get the data

Enrollee Cost ACA Subsidy ARPA Subsidy

## If the Inflation Reduction Act did not pass...

- American Rescue Plan Act subsidies expire
- Nearly all 13 million subsidized enrollees
   experience a hike in premium payment
- Average premium payment 53% higher, over \$700 increase annually
- The "subsidy cliff" would return
- Marketplace shoppers find out about these increased in late October/early November
- Premium payments effective January 1, 2023
- Some would be hit by "double whammy"

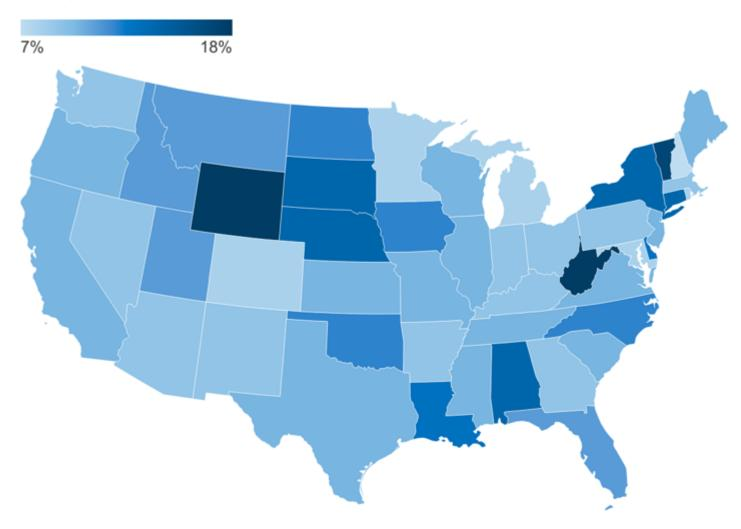
Share of income spent on ACA Marketplace silver benchmark plan with and without Inflation Reduction Act (IRA) subsidies, for a 60 year old, by income





Share of Income Spent on the Silver Benchmark Marketplace Premium by a 40-Year-Old Making \$51,521 Per Year

## If the Inflation Reduction Act did <u>not</u> pass, premium increases would vary by state



NOTE: All figures are based on 2022 premiums. Alaska and Hawaii have different poverty guidelines, so an individual making \$51,521 would still be eligible for subsidies without ARPA. In states where a 40-year-old premium is less than 8.5% of this income, there would be no increase in premium payments due to ARPA expiration.



SOURCE: KFF analysis of data from Healthcare.gov, state rate review websites, and state plan finder tools

#### These enhanced subsidies come at a cost

- For permanently extending the American Rescue Plan Act subsidies, the Congressional Budget Office (CBO) estimated:
  - Cost of about \$25 billion per year based on 10-year estimate<sup>1</sup>
  - Includes both increased federal spending and changes in revenue
  - Includes assumptions on changes in enrollment, premiums, and risk pool
- How much it actually costs will depend on:
  - How many people will sign up?
    - CBO expects 4.8 million more Marketplace enrollees than baseline
    - In 2022, 14.5 million signed up for Marketplace coverage (net 2.5 million increase from 2021)
  - How much premium costs rise?
    - For 2023, rate increases in 13 states and DC about 10%, based on early analysis<sup>2</sup>

CBO Letter to Congress. July 21, 2022. https://www.cbo.gov/system/files?file=2022-07/58313-Crapo\_letter.pdf
 An early look at what is driving health costs in 2023 ACA markets. July 18, 2022. <u>https://www.healthsystemtracker.org/brief/an-early-look-at-what-is-driving-health-costs-in-2023-aca-markets/</u> Peterson-KFF Health System Tracker.

