EMPLOYER HEALTH BENEFITS
2013 ANNUAL SURVEY

Types of
Plans
Offered

SECTION

4

 \$5,00

 \$5,00

 \$4,00

 \$4,00

 \$4,00

 \$5,00

 \$4,00

 \$4,00

 \$4,00

 \$4,00

 \$4,00

 \$4,00

 \$4,00

 \$4,00

 \$4,00

 \$4,00

 \$4,00

 \$4,00

 \$4,00

 \$4,00

 \$4,00

 \$4,00

 \$4,00

 \$4,00

 \$4,00

 \$4,00

 \$4,00

 \$4,00

 \$4,00

 \$4,00

 \$4,00

 \$4,00

 \$4,00

 \$4,00

 \$4,00

 \$4,00

 \$4,00

 \$4,00

 \$5,00

 \$5,00

 \$6,00

 \$6,00

 \$6,00

 \$6,00

 \$6,00

 \$6,00

 \$6,00

 \$6,00

 \$6,00

 \$6,00

 \$6,00

 \$6,00

 \$6,00

 \$6,00

 \$6,00

 \$6,00

 \$6,00

 \$6,00

 \$6,00

 \$6,00

 <t

TYPES OF PLANS OFFERED

MOST FIRMS THAT OFFER HEALTH BENEFITS OFFER ONLY ONE TYPE OF HEALTH PLAN (87%) (SEE TEXT BOX). LARGE FIRMS (200 OR MORE WORKERS) ARE MORE LIKELY TO OFFER MORE THAN ONE TYPE OF HEALTH PLAN THAN SMALLER FIRMS. EMPLOYERS ARE MOST LIKELY TO OFFER THEIR WORKERS A PPO OR HDHP/SO PLAN AND ARE LEAST LIKELY TO OFFER A CONVENTIONAL PLAN.

➤ Eighty-seven percent of firms offering health benefits in 2013 offer only one type of health plan. Large firms (200 or more workers) are more likely to offer more than one plan type than small firms (3–199 workers): 46% vs. 12%.

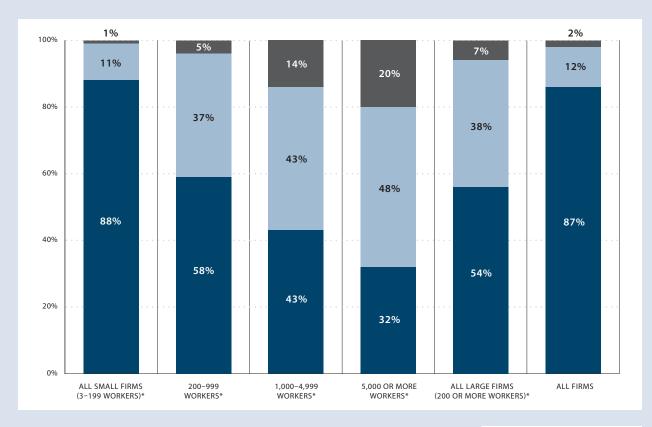
The survey collects information on a firm's plan with the largest enrollment in each of the plan types. While we know the number of plan types a firm has, we do not know the total number of plans a firm offers. In addition, firms may offer different types of plans to different workers. For example, some workers might be offered one type of plan at one location, while workers at another location are offered a different type of plan.

- ▶ Over half (52%) of covered workers are employed in a firm that offers more than one health plan type. Sixty-five percent of covered workers in large firms (200 or more workers) are employed by a firm that offers more than one plan type, compared to 22% in small firms (3–199 workers).
- ▶ Three quarters (76%) of covered workers in firms offering health benefits work in a firm that offers one or more PPO plans; 43% work in firms that offer one or more HDHP/SOs; 34% work in firms that offer one or more HMO plans; 13% work in firms that offer one or more POS plans; and 4% work in firms that offer one or more conventional plans (Exhibit 4.4).¹

NOTE:

¹ Starting in 2010 we included firms that said they offer a plan type even if there are no covered workers in that plan type.

Among Firms Offering Health Benefits, Percentage of Firms That Offer One, Two, or Three or More Plan Types, by Firm Size, 2013

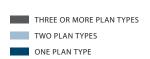


SOURCE:

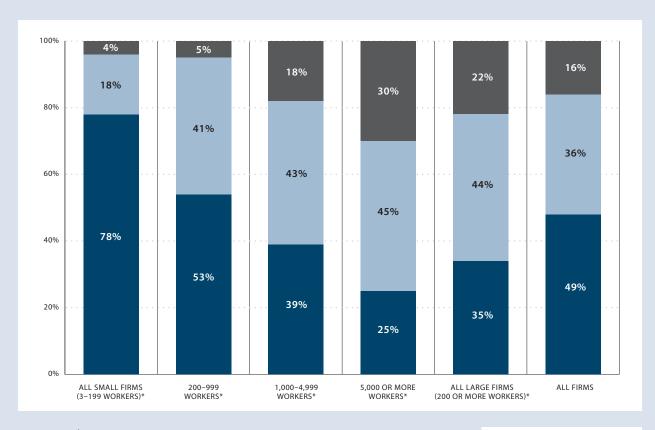
Kaiser/HRET Survey of Employer-Sponsored Health Benefits, 2013.

* Distribution is statistically different from distribution for all other firms not in the indicated size category (p<.05).

Note: The survey collects information on a firm's plan with the largest enrollment in each of the plan types. While we know the number of plan types a firm has, we do not know the total number of plans a firm offers. In addition, firms may offer different types of plans to different workers. For example, some workers might be offered one type of plan at one location, while workers at another location are offered a different type of plan. Although firms may offer more than one of each plan type, the survey asks how many are offered among the following types: conventional, HMO, PPO, POS, and HDHP/SO.



Percentage of Covered Workers in Firms Offering One, Two, or Three or More Plan Types, by Firm Size, 2013

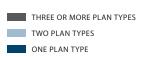


SOURCE:

 $Kaiser/HRET\,Survey\,of\,Employer-Sponsored\,Health\,Benefits, 2013.$

* Distribution is statistically different from distribution for all other firms not in the indicated size category (p<.05).

Note: The survey collects information on a firm's plan with the largest enrollment in each of the plan types. While we know the number of plan types a firm has, we do not know the total number of plans a firm offers. In addition, firms may offer different types of plans to different workers. For example, some workers might be offered one type of plan at one location, while workers at another location are offered a different type of plan. Although firms may offer more than one of each plan type, the survey asks how many are offered among the following types: conventional, HMO, PPO, POS, and HDHP/SO.



Among Firms Offering Health Benefits, Percentage of Firms That Offer the Following Plan Types, by Firm Size, 2013

	Conventional	НМО	PPO	POS	HDHP/SO
FIRM SIZES					
3–24 Workers	2%	15%	48%	25%	20%*
25–199 Workers	2	24	53	19	30*
200–999 Workers	<1	23	72*	14*	39*
1,000–4,999 Workers	2	30*	86*	11*	41*
5,000 or More Workers	7	39*	86*	8*	51*
All Small Firms (3–199 Workers)	2%	17%*	49%*	24%*	22%*
All Large Firms (200 or More Workers)	1%	25%*	75%*	13%*	40%*
ALL FIRMS	2%	17%	50%	23%	23%

SOURCE:

Kaiser/HRET Survey of Employer-Sponsored Health Benefits, 2013.

Note: The survey collects information on a firm's plan with the largest enrollment in each of the plan types. While we know the number of plan types a firm has, we do not know the total number of plans a firm offers. In addition, firms may offer different types of plans to different workers. For example, some workers might be offered one type of plan at one location, while workers at another location are offered a different type of plan.

EXHIBIT 4.4

Among Firms Offering Health Benefits, Percentage of Covered Workers in Firms That Offer the Following Plan Types, by Firm Size, 2013

	Conventional	НМО	PPO	POS	HDHP/SO
FIRM SIZES					
3–199 Workers	2%	21%*	55%*	19%*	29%*
200–999 Workers	<1*	24*	79	11	39
1,000–4,999 Workers	2	33	87*	13	44
5,000 or More Workers	9*	49*	89*	7*	57*
All Small Firms (3–199 Workers)	2%	21%*	55%*	19%*	29%*
All Large Firms (200 or More Workers)	5%	40%*	86%*	9%*	50%*
ALL FIRMS	4%	34%	76%	13%	43%

SOURCE:

 ${\it Kaiser/HRET\,Survey\,of\,Employer-Sponsored\,Health\,Benefits,\,2013.}$

Note: The survey collects information on a firm's plan with the largest enrollment in each of the plan types. While we know the number of plan types a firm has, we do not know the total number of plans a firm offers. In addition, firms may offer different types of plans to different workers. For example, some workers might be offered one type of plan at one location, while workers at another location are offered a different type of plan.

^{*} Estimate is statistically different within plan type from estimate for all other firms not in the indicated size category (p<.05).

^{*} Estimate is statistically different within plan type from estimate for all other firms not in the indicated size category (p<.05).

Among Firms Offering Only One Type of Health Plan, Percentage of Covered Workers in Firms That Offer the Following Plan Type, by Firm Size, 2013

	Conventional	НМО	PPO	POS	HDHP/SO
FIRM SIZES					
All Small Firms (3–199 Workers)	1%*	10%*	49%*	17%*	22%
All Large Firms (200 or More Workers)	0%*	3%*	72%*	6%*	18%
ALL FIRMS	<1%	7%	60%	12%	20%

SOURCE:

Kaiser/HRET Survey of Employer-Sponsored Health Benefits, 2013.

Note: The survey collects information on a firm's plan with the largest enrollment in each of the plan types. While we know the number of the plan types of the plan types of the plan types of the plan types. While we know the number of the plan types of the plan types of the plan types of the plan types of the plan types. While we know the number of the plan types of the plan type of the plan types of tof plan types a firm has, we do not know the total number of plans a firm offers. In addition, firms may offer different types of plans to $different\ workers. For\ example, some\ workers\ might be\ offered\ one\ type\ of\ plan\ at\ one\ location,\ while\ workers\ at\ another\ location\ are$ offered a different type of plan.

^{*} Estimate is statistically different within plan type from estimate for all other firms not in the indicated size category (p<.05).