Trends in U.S. Government Funding for HIV/AIDS—Fiscal Years 1981 to 2004 **Chart Pack**

March 2004

Henry J. Kaiser Family Foundation



Chart Pack

March 2004



This Chart Pack is derived from a publication of the Henry J. Kaiser Family Foundation entitled:

Trends in U.S. Government Funding for HIV/AIDS—Fiscal Years 1981 to 2004

Authored by:

Todd Summers Progressive Health Partners Jennifer Kates Kaiser Family Foundation.

More complete information can be obtained from this publication, available on the Kaiser Family Foundation's website at www.kff.org (please refer to publication #7032).


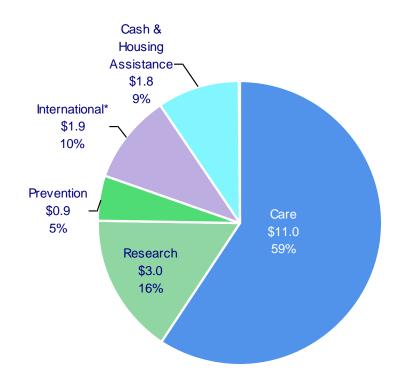


Chart Pack

March 2004



Chart 1: Federal Funding for HIV/AIDS by Category—FY 2004 (US\$ Billions)



Total: \$18.5 billion

- Sources: • Omnibus appropriations legislation, FY 2004
- Congressional Budget Office
- Congressional Research Service
- Office of Budget, HHS
- Office of Management and Budget
- Office of the Actuary, Centers for Medicare and Medicaid Services
- Office of the Chief Actuary, Social Security Administration

Notes:

Excluded from the International category is \$334 million in international research funding (\$323 million from NIH that is in the research category and \$11 million from CDC that is in the prevention category).1, 8 If international research funding is shifted to the international category, it would total \$2.2 billion and comprise 12% of the total.

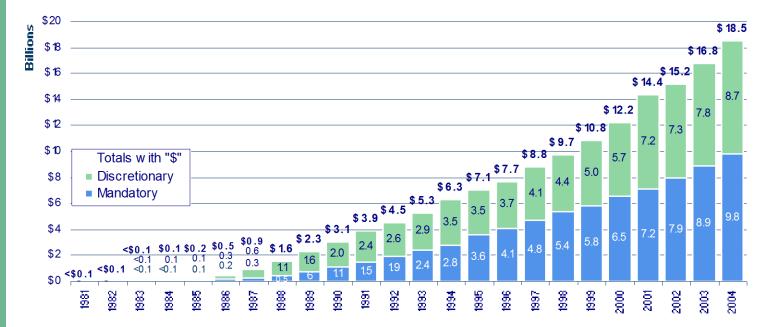
Chart Pack

March 2004



Chart 2: Discretionary and Mandatory Federal Funding for HIV/AIDS—FY1981-2004

(US\$ Billions)



Sources:

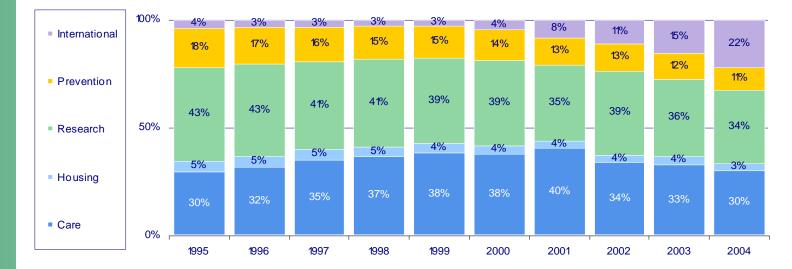
- Omnibus appropriations legislation, FY 2004
- Congressional Budget Office
- Congressional Research Service
- Office of Budget, HHS
- · Office of Management and Budget
- · Office of the Actuary, Centers for Medicare and Medicaid Services
- Office of the Chief Actuary, Social Security Administration

Chart Pack

March 2004



Chart 3: Federal Discretionary HIV/AIDS Funding by Category as Percentage of Total Federal Discretionary HIV/AIDS Funding -FY 1995-2004



Notes:

Office of Budget, HHS

Congressional Budget Office

Sources:

 Congressional Research Service Office of Management and Budget

Omnibus appropriations legislation, FY 2004

- · Office of the Actuary, Centers for Medicare and Medicaid Services
- · Office of the Chief Actuary, Social Security Administration

Not included in the International category is \$334 million in international research funding (\$323 million from NIH that is in the research category and \$11 million from CDC that is in the prevention category).

Chart Pack

March 2004

Sources:

Omnibus appropriations legislation, FY 2004

Office of the Actuary, Centers for Medicare and Medicaid Services
 Office of the Chief Actuary, Social Security Administration

Congressional Budget Office
Congressional Research Service

· Office of Management and Budget

Office of Budget, HHS



Chart 4: Federal Funding for HIV/AIDS Care—FY 1995-2004 (US\$ Billions)

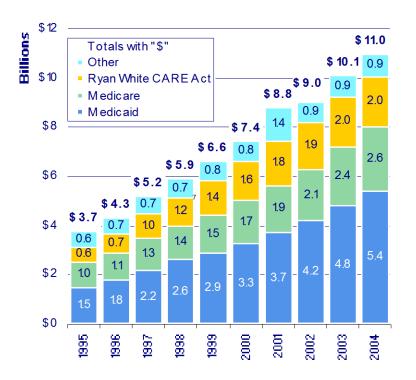


Chart Pack

March 2004



Sources:

Office of AIDS Research, NIH

Office of Budget, HHS

Congressional Research Service

Chart 5: Federal Funding for HIV/AIDS Research—FY 1995-2004 (US\$ Millions)

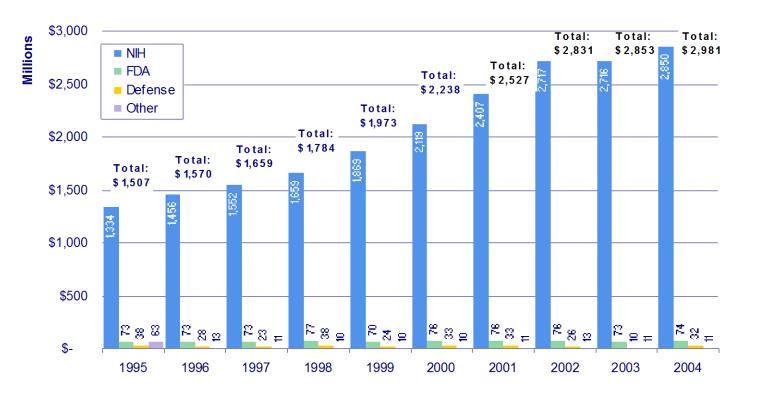


Chart Pack

March 2004

Sources:

Omnibus appropriations legislation, FY 2004

Congressional Budget Office

Office of Budget, HHS

Congressional Research Service

Office of Management and Budget



Chart 6: Federal Funding for HIV/AIDS Prevention—FY 1995-2004 (US¢ Millions)

(US\$ Millions)

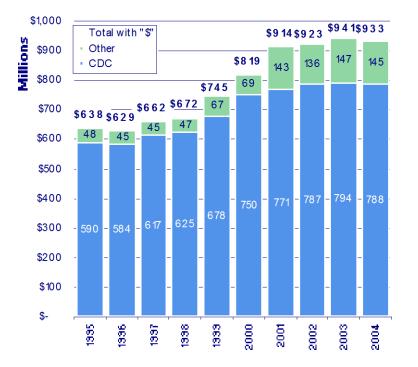
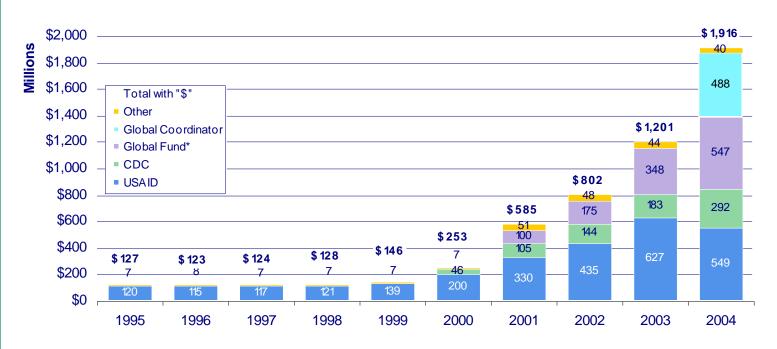


Chart Pack

Chart 7: Federal Funding for International HIV/AIDS —FY 1995-2004 (Excluding International Research) (US\$ Millions)



March 2004



Sources:

- Omnibus appropriations legislation, FY 2004
- Congressional Budget Office
- Congressional Research Service
- Office of Budget, HHS
- Office of Management and Budget

Notes:

Global Fund contributions include funding for HIV/AIDS (60%) and for tuberculosis and malaria (40%).

Chart Pack

March 2004



Primary Sources

- Copson RW. HIV/AIDS International Programs: Appropriations, FY2002 FY2004: Congressional Research Service; Updated December 3, 2003.
- Johnson J, Coleman S. AIDS Funding for Federal Government Programs: FY1981-FY2004. Washington, DC: Congressional Research Service; July 17 2003.
- Office of Budget (HHS). HIV/AIDS: Total Federal Government Spending (by Function). February 2 2004; unpublished.
- Consolidated Appropriations Act, 2004 (PL 108-199). January 23 2004.
- Conference Report To Accompany H.R. 2673 (Making Appropriations For Agriculture, Rural Development, Food And Drug Administration, And Related Agencies For The Fiscal Year Ending September 30, 2004, And For Other Purposes). November 25 2003
- Office of Management and Budget (US). Analytical Perspectives, Budget of the United States Government (Fiscal Year 2004). 2003:Table 26: Federal Programs by Agency and Account.
- *Personal communications*, Office of AIDS Research, National Institutes of Health (2002, 2003, 2004).
- *Personal Communications*, Office of the Chief Actuary, Social Security Administration (2001, 2002, 2004).

Chart Pack

March 2004





Henry J. Kaiser Family Foundation 2400 Sand Hill Road Menlo Park, CA 94025 Phone: 650-854-9400 Fax: 650-854-4800

Washington Office: 1330 G Street, NW Washington, DC 20005 Phone: 202-347-5270 Fax: 202-347-5274

www.kff.org

The Kaiser Family Foundation is a non-profit, private operating foundation dedicated to providing information and analysis on health care issues to policymakers, the media, the health care community, and the general public. The Foundation is not associated with Kaiser Permanente or Kaiser Industries.

Additional copies of this publication (#7033) are available on the Kaiser Family Foundation's website at www.kff.org.