KNOWING... DOING?

Percent of Parents of 6-15 Year Olds Who Say ...

"...Children Are Better Prepared to Make Wise Choices When Parents Talk to Them Openly About Sensitive Subjects from and Early Age"

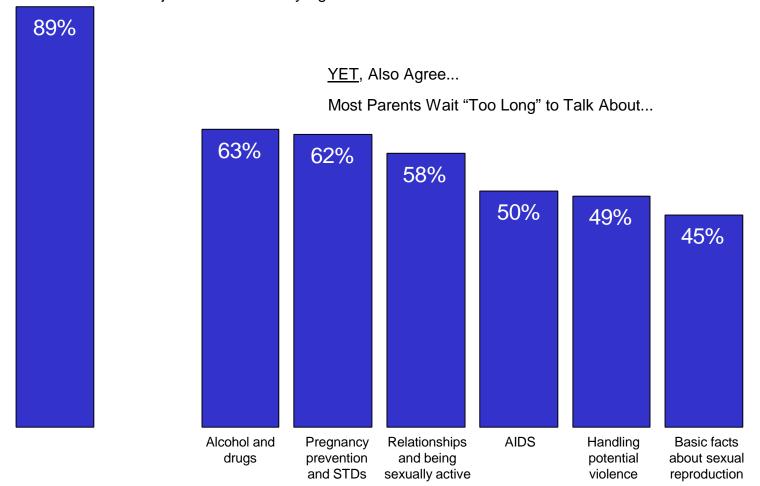
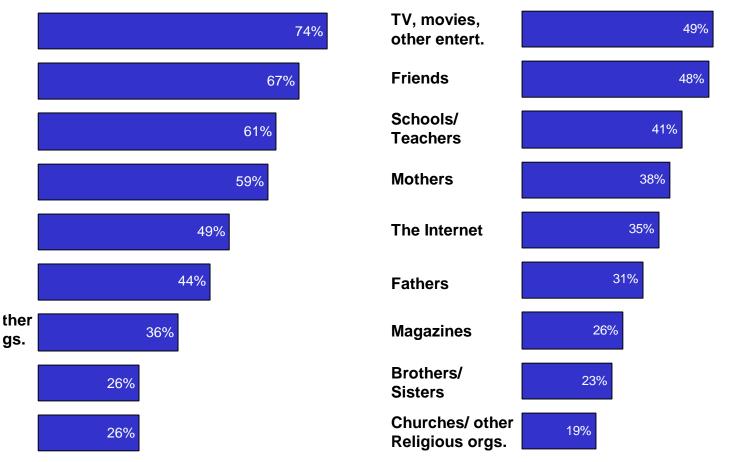


Chart 2 THE MESSENGERS

Percent of <u>Parents and Kids</u> Who Say Each is an Influential Source for Kids on Issues Like, Sex, AIDS, Alcohol and Drugs, and Violence

Parents of 10-15 Year Olds Who Say Each Has "A Lot" of Influence ...

Kids Ages 10-15 Who Say Their Peer: Find Out "A Lot" From...



A WINDOW OF OPPORTUNITY

Top Five Sources <u>Kids</u> Say Their Peers Find Out "A Lot" about Issues Like Sex, AIDS, Alcohol and Drugs, and Violence From...

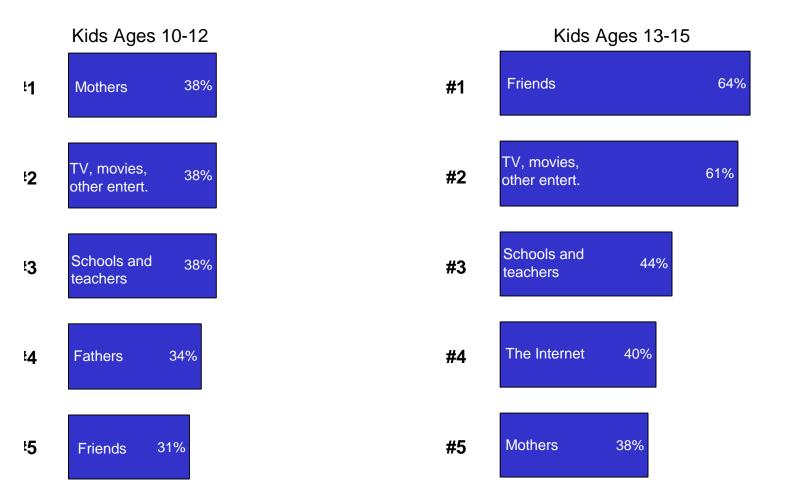


Chart 4 PARENTS MATTER

Percent of <u>Kids</u> Who Say They Personally Found Out the "Most" About Each Topic *From Their Parents*

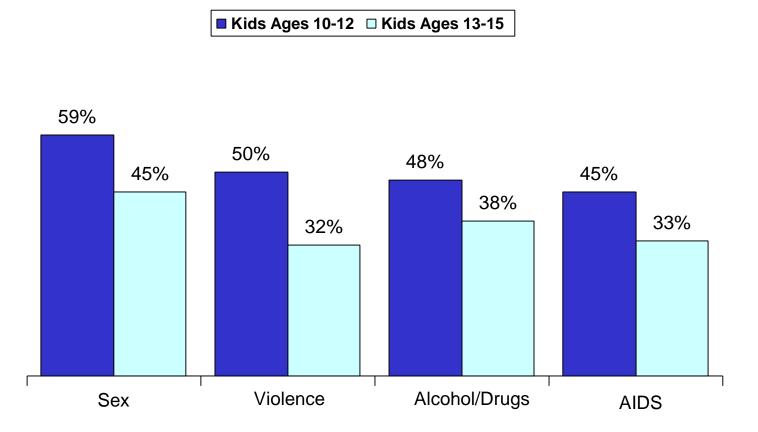
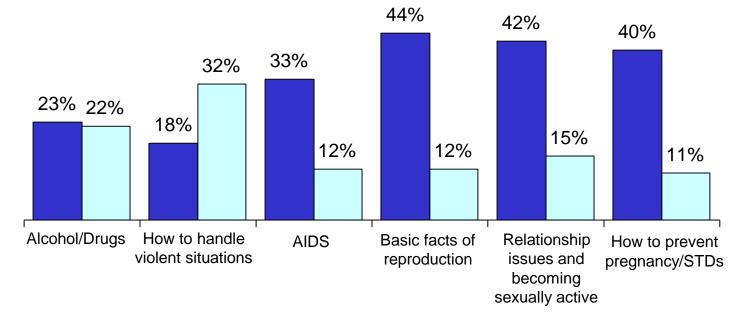


Chart 5 MOTHERS AND FATHERS TALKING THE TALK

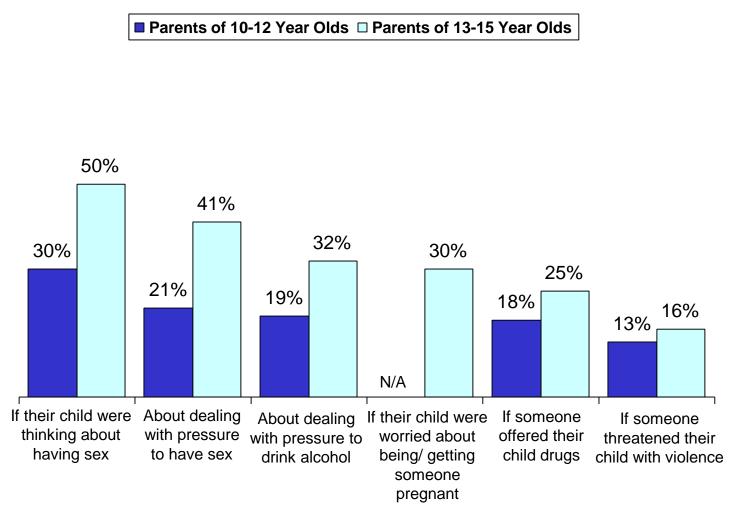
Percent of <u>Kids Ages 10-15</u> Who State a Preference for Feeling More Comfortable Talking with *One Parent or the Other* on Each Topic...

More comfortable talking with mother about...
More comfortable talking with father about...



OU KNOW WHERE YOUR KIDS ARE GETTING ADV

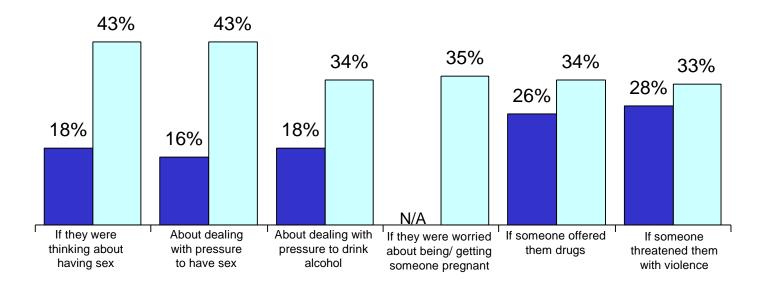
Percent of <u>Parents</u> Who Think Their Child Would Go to Someone Other than Them or the Other Parent for Advice and Guidance...



TALKING...BEFORE SOMEONE ELSE DOES

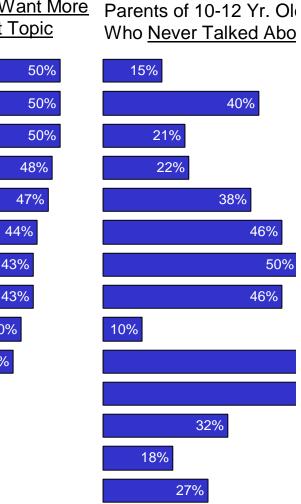
Percent of <u>Kids</u> Who Say They Would Go to Someone Other than Their Parents for Advice and Guidance...

Kids Ages 10-12 Cids Ages 13-15



WHAT KIDS WANT TO KNOW, WHAT PARENTS DON'T TALK ABOUT

Percent of Parents and Kids Who Say ...



Kids Ages 10-12 Want More Information About Topic

40%

38%

32%

28%

27%

25%



Chart 9 ...KIDS STILL NEED TO KNOW MORE

Percent of Parents and Kids Who Say ...

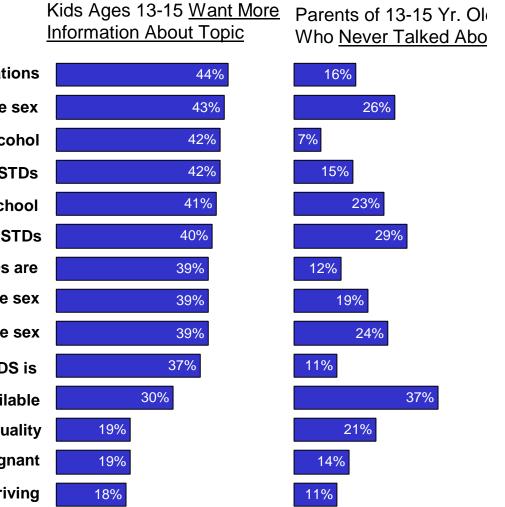




Chart 10 TALKING...

Percent of Parents Who Have Talked with Their Child About...

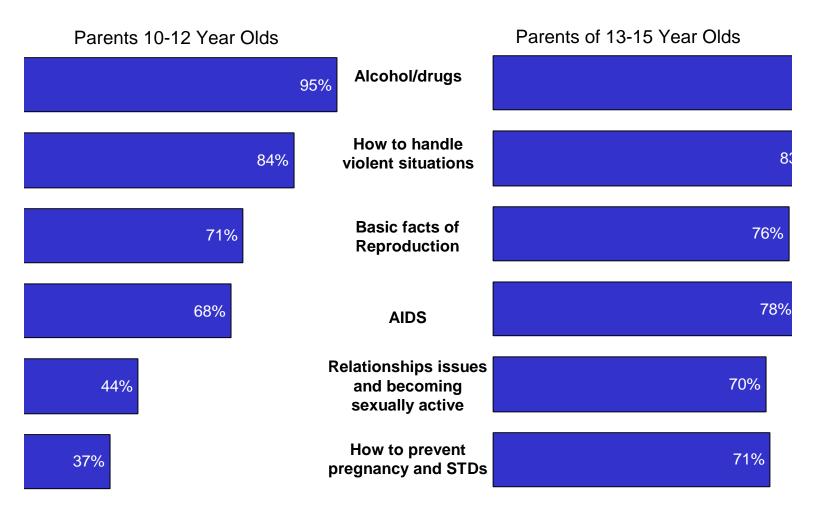


Chart 11 ...WHILE THEY ARE STILL JUST TALKING

Percent of Kids Who Say Their Parent Has Talked With Them About...

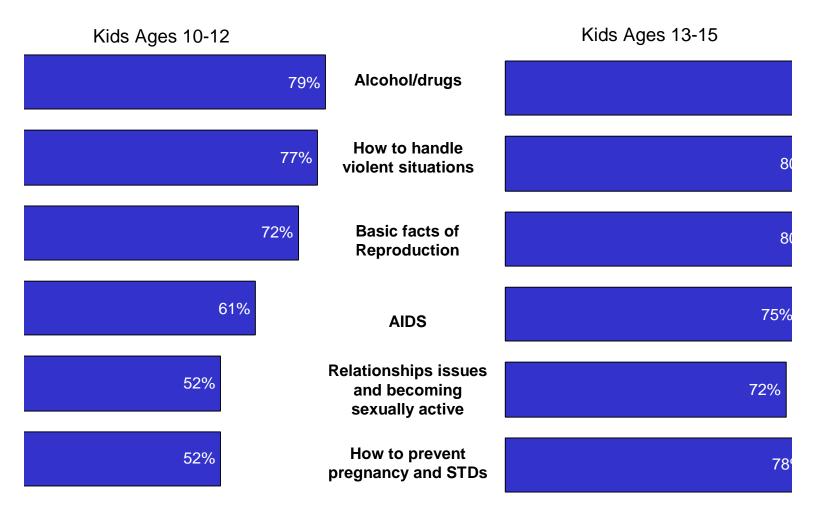
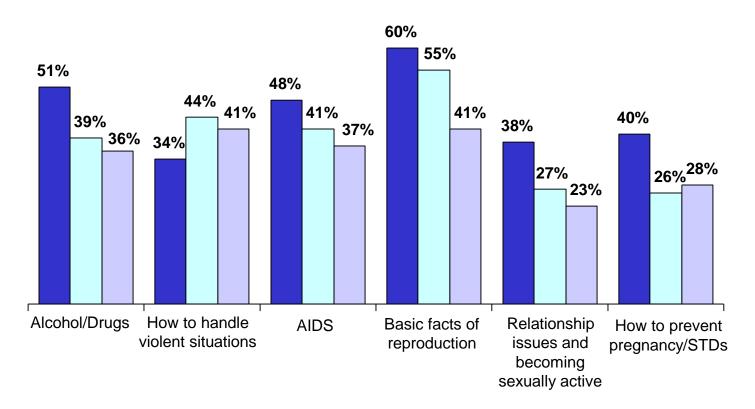


Chart 12 IS IT TOO LATE WHEN PARENTS WAIT?

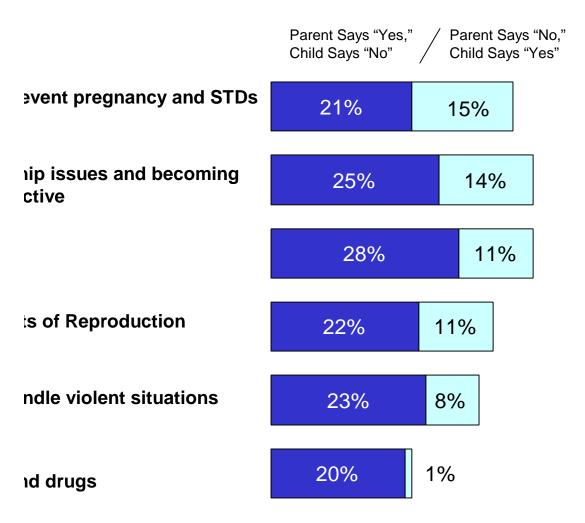
Percent of Parents Who Say Their Child Initiated Conversation on Topic...





MIS(SED)COMMUNICATION

of Parents and Their Kids Ages 10-15 Who Disagree About Whether They Talked



RATING THE TALK

of Kids Ages10-15 Who Say When They Talked about Each Issue Their Parent S

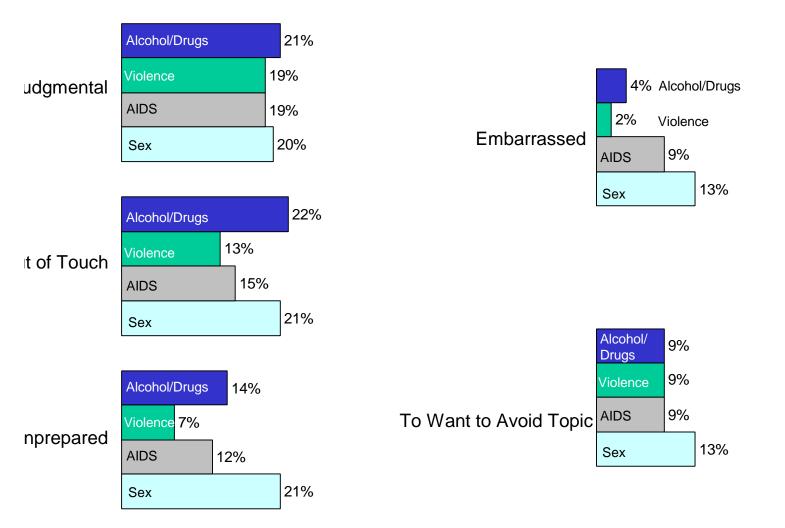


Chart 15 PARENTS REPORT CARD: A+

t of Kids Ages10-15 Who Say When They Talked about Each Issue with Their Pa

| glad to 1 | Alcohol/Drugs Violence AIDS Sex | 8 |
|-----------------------------------|--|--------------------------|
| ood ideas about dle the issues | Alcohol/Drugs Violence AIDS Sex | |
| able to talk ything on | Alcohol/Drugs 7 Violence AIDS Sex | 78% 86% 85% 80% |

Chart 16 TEACHABLE MOMENTS

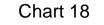
Percent of <u>Parents of 10-15 Year Olds</u> Who Talked with Their Child About Topic as a Result of Something...

| Alcohol/Drugs | | | 52% | | 700/ |
|--|--|--|---|--|--|
| AIDS | | | | 62% | 70% |
| Sex | | 4 | 4% | | |
| Alcohol/Drugs Violence | | | | 61% | 71% |
| AIDS Sex | | | | 6 | 70% 5% |
| Alcohol/Drugs | | | 55% | % | |
| Violence AIDS | | 429 | | | |
| Sex | | | 48% | | |
| Alcohol/Drugs | | | 53% | 6 | 67% |
| AIDS | 21% | 250/ | | (| <i>JT 7</i> 0 |
| | | | | | |
| Alcohol/Drugs Violence AIDS 11% Sex | 27% | 4 | 4% | | |
| | Violence AIDS Sex Alcohol/Drugs Violence AIDS Sex Alcohol/Drugs Violence AIDS Sex Alcohol/Drugs Violence AIDS Sex Alcohol/Drugs Violence AIDS Sex Alcohol/Drugs | Violence AIDS Sex Alcohol/Drugs Violence AIDS Sex Alcohol/Drugs Violence AIDS Sex Alcohol/Drugs Violence AIDS Sex Alcohol/Drugs Violence AIDS Sex 21% Sex Alcohol/Drugs Violence AIDS 21% Sex 27% AIDS 11% | Violence AIDS Sex 4 Alcohol/Drugs Violence AIDS Sex Alcohol/Drugs Violence 429 AIDS Sex AIDS Sex Alcohol/Drugs Violence 429 AIDS Sex Alcohol/Drugs Violence 35% Alcohol/Drugs Violence 35% Alcohol/Drugs 4 Violence 27% AIDS 11% | Violence AIDS Sex 44% Alcohol/Drugs Violence AIDS Sex Alcohol/Drugs 55% Violence 42% AIDS 50% Sex 48% Alcohol/Drugs 53% Violence AIDS 21% Sex 35% Alcohol/Drugs 44% Violence 27% | Violence AIDS 62% Sex 44% Alcohol/Drugs 61% Violence AIDS 55% Violence 42% AIDS 55% Violence 42% AIDS 50% Sex 48% Alcohol/Drugs 53% Violence 6 AIDS 21% Sex 35% Alcohol/Drugs 44% Violence 27% AIDS 11% |

QUESTIONS... AND ANSWERS ABOUT SEX

Percent of <u>Parents of Kids Each Age</u> Who Talked with Their Child About Sex, Said They Did So as a Result of Something...

| news | 8-9 10-12 13-15 | 379 | % 44% 44% | |
|----------------------------|------------------------------------|-----------------|-----------------|-------------------|
| √ show or | 8-9 10-12 13-15 | | | 56% 68% 65% |
| ol | <mark>8-9</mark> 10-12 13-15 | 22% | 47% 49% | |
| ppened in the nity | 8-9 17% 10-12 13-15 | 27% | 43% | |
| ppened to the ound at home | 8-9 10-12 18% 13-15 | 24% 6 24% | | |



PARENT HELPLINE

